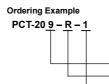
Shinho

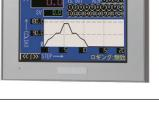
Touch Screen Programmable Controller PCT-200

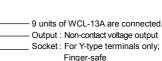
- · Easy to view & operate via Touch Screen
- Choose from 4 languages (Japanese, English, Chinese, Korean)
- · Fast sampling period: 25 ms
- · Large capacity memory: 100 patterns, 100 steps
- · Logging data can be saved on USB memory stick (Recorders unnecessary)
- · Data can be loaded from USB memory stick.

Model

P C T - 2 0	-	-	· 🗌		
Temperature control	1 to 9			Number of connected WCL-13A units	
module		R		Relay contact output (WCL-13A-RA/MM PCT)	
Control output		S		Non-contact voltage output (WCL-13A-SA/MM PCT)	
		А		Direct current output (WCL-13A-AA/MM PCT)	
Temperature control module 1		1	For Y-type terminals only; Finger-safe (ASK-001-1)		
Socket 2			2	For Y-type and ring terminals (ASK-002-1)	







Specifications

Temperature control module	For details, refer to the catalog of the WCL-13A.					
Input	Thermocouple, RTD, Direct current, DC voltage					
Program Performance	Number of Patterns:	100 patterns				
	Number of Steps:	100 steps				
	Number of Repetition:	0 to 99 times				
	Program Time Range:	0 to 99 min 59 sec/Step or 0 to 99 hr 59 min/step				
	Time Setting Accuracy:	Timer accuracy (\pm 65 sec/month at 10 to 40 $^{\circ}$ C)				
	Wait Block Parameters:	Setting range: 0 to 1000 (Decimal point depends on the input range.)				
	Block Setting:	PID block (10 types), Time signal block (16 types), Wait block (10 types), Alarm block (10 types)				
	Time Signal:	20 points (Open collector output)				
	Alarm Output:	4 points (Open collector output)				
	Pattern End Output:	1 point (Open collector output)				
	External Operation Input:	Pattern selection (Selects 1 to 100 pattern numbers via BCD code, BCD 8-point input)				
	Start, Stop, Advance, Fast (speeds up program progression.)					
Power Supply	100 to 240 V AC					
Mounting	Touch Screen: Flush	Temperature control module: DIN rail				
External Dimensions	Touch Screen: W167.5 x H	1135 x D78 mm Temperature control module: W30 x H88 x D108 mm (including socket)				
Weight	Touch Screen: 1.0 kg or le	ss Temperature control module: Approx. 200 g (including socket)				

Window Name

Operation

(1)

Touch Screen Monitoring Display

Opening display

Menu button

ļ	Opening dis	splay 2013/09/11 16:51
(1)	Operation	
(2)	Operation monitoring	ller
(3)	Monitoring all WCLs	the car
(4)	Program setting	Vx, xx
(5)	Block setting	on (Press 3sec)
(6)	Engineering setting	d WCLs :
(7)	LOCK/PWR fail	d WCLs :
(8)	SV bias	
(9)	Pattern selection & USB	hinko Technos

(2) Operation monitoring Program pattern graph is displayed. Indicates PV, SV and MV of the connected WCL-13A units. Monitoring all WCL units (3) (4) Program setting Sets program pattern and steps. Block setting Sets Time signal block, PID block, Wait block and Alarm block. (5) Sets alarm type, alarm hysteresis, proportional cycle and sensor (6) Engineering setting correction value. (7) Setting lock selection, Unlocks, or locks all setting contents so that they cannot be changed. Selects RUN/STOP after power restoration. Selection after power restoration (8) SV bias setting Sets SV bias from the second WCL-13A and all following units. Pattern selection & (9) Selects the pattern number. USB management Reads/Writes data from/on the USB memory stick.

Setting Contents

Operated by pressing buttons, and control status is displayed.

By pressing the Menu button in the Opening display, windows from (1) to (9) are displayed.

For the setting method from (1) to (9), see the Instruction Manual.

Contents of Package

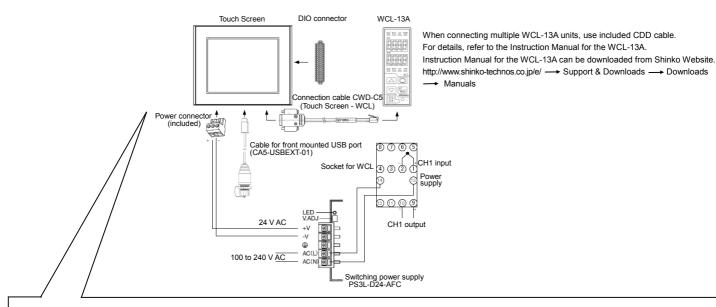
When delivered, check that the following contents to confirm that all items you have ordered are contained. Consult us regarding the wiring-completed (customized) products

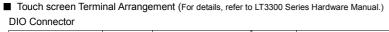
Model		
Touch Screen	LT-3300-S1-D24-K	1
Temperature control module (*1)	WCL-13A-A/MM PCT	1 to 9 (*2)
Connection cable (Between Touch Screen - WCL-13A)	CWD-C5	1
Connection cable (Between WCL-13As)	CDD	(*3)
Switching power supply 24 V DC	PS3L-D24-AFC	1
Cable for front mounted USB port	CA5-USBEXT-01	1
EX module	EXM-DDO16UK	1
MIL socket connector harness	HIFS-SY-SB-20-5	1
USB memory stick	MF-SU202GWH	1
Socket (*1)	ASK-00-1	(*3)

(*1) Specify one when ordering. When WCL units are connected, their specifications should be the same.

(*2) For Instrument Number setting for the WCL-13A, start from 1 (one) and progress chronologically.

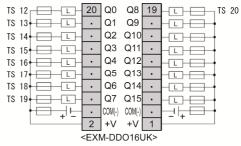
(*3) When multiple WCL units are ordered, corresponding amount of cables and sockets are included.



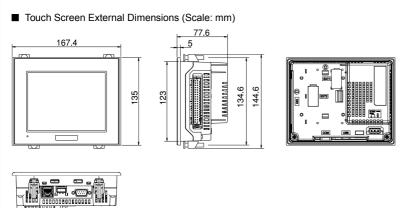


Pin Connection	Pin No.	Pin No. Signal Name		Pin No.	Sig	Signal Name	
	A1	IN1	BCD 100-2	B1	IN0	BCD 100-1	
	A2	IN3	BCD 100-8	B2	IN2	BCD 100-4	
	A3	IN5	BCD 101-2	B3	IN4	BCD 101-1	
	A4	IN7	BCD 10 ¹ -8	B4	IN6	BCD 101-4	
QUUQ	A5	IN9	STOP	B5	IN8	RUN/HOLD(*	
	A6	IN11	FAST	B6	IN10	ADV	
0	A7	IN13		B7	IN12		
<u> Quu</u> Q	A8	IN15		B8	IN14		
	A9	NC		B9	COM		
18 III 8	A10	Sink output typ	e: NC	B10	Sink output	t type: +24 V	
<u>Q</u> <u>u</u> <u>u</u> <u>Q</u>	A11	Sink output type: 0 V		B11	Sink output type: 0 V		
	A12	OUT1	AL1	B12	OUT0	P.END	
0	A13	OUT3	AL3	B13	OUT2	AL2	
	A14	OUT5	TS1	B14	OUT4	AL4	
	A15	OUT7	TS3	B15	OUT6	TS2	
اهتتتها	A16	OUT9	TS5	B16	OUT8	TS4	
A19	A17	OUT11	TS7	B17	OUT10	TS6	
ч <u>с</u> р	A18	OUT13	TS9	B18	OUT12	TS8	
	A19	OUT15	TS11	B19	OUT14	TS10	

EX Module Connector

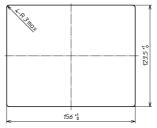


(*) Contact CLOSED: RUN, Contact OPEN during RUN: HOLD



LAAAAAAAA B

Panel Cutout (Scale: mm) Panel thickness: 1.6 to 5.0 mm



SHINKO TECHNOS CO., LTD. **OVERSEAS DIVISION**

Head Office: 2-5-1, Senbahigashi, Minoo, Osaka, Japan URL: http://www.shinko-technos.co.jp E-mail: overseas@shinko-technos.co.jp

Tel: +81-72-727-6100 Fax: +81-72-727-7006